

A proprietary investment approach targeting circular economy players for a more sustainable world

 Profit from the structural growth of circular transition



 Achieve sustainable environmental goals



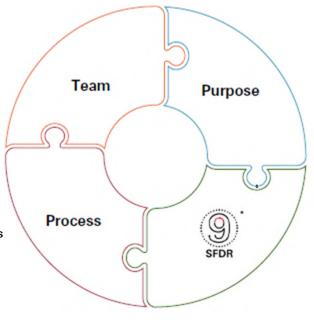
 Invest in a diversified portfolio of resilient stocks



Fund's key features

 Dedicated climate change team of two portfolio managers and three analysts, leveraging research across HSBC's investment and ESG research teams.

- Holistic ESG driven processProprietary HSBC
- taxonomyHigh conviction portfolio



- The current linear model is unsustainable
- Circular Economy helps preserve natural resources and eco-systems while generating economic prosperity
- SFDR Article 9*
- Thematic and ESG best-in class approach, disclosures and reporting.

The HSBC GIF Global Equity Circular Economy fund is an actively managed fund and does not have a reference benchmark

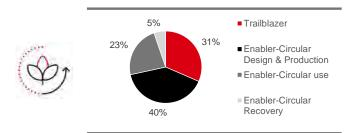
Investment Objective:

The Fund aims to make a positive environmental, social and governance (ESG) impact by investing in a concentrated portfolio of companies that actively contribute to the transition to a more circular global economy. The Fund also aims to achieve a higher ESG rating than the weighted average of the constituents of its reference benchmark, after eliminating at least 20% of the lowest ESG rated issuers. The Fund qualifies under Article 9 of SFDR.

^{*}Article 9 SFDR: the product has a sustainability objective. The decision to invest in the promoted fund should take into account all the characteristics or objectives of the promoted fund as described in its prospectus. More information on our 'Responsible Investment' Policy and 'Implementation Procedures' can be found on our website.

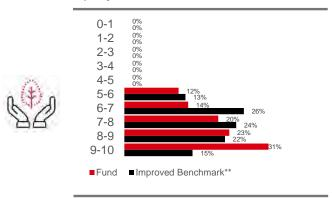
Thematic and ESG Reporting

Circular Economy Thematic Classification (***) (HSBC)



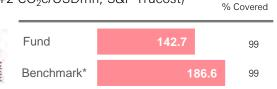
Overall ESG score distribution

(MSCI industry adjusted score)



Carbon intensity

(Scope 1+2 CO₂e/USDmn, S&P Trucost)



Thematic Purity

(HSBC)



Portfolio Circular Revenue Exposure

57%

100% companies assessed and aligned with the theme

Overall ESG score

(MSCI industry adjusted score)

% Covered



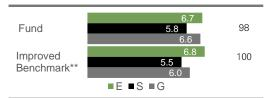
Fund	8.0	98
Benchmark*	6.7	100
Improved Benchmark**	7.5	100

ESG pillar scores

(MSCI)

% Covered





Carbon emissions avoided

(Tonnes of CO2 saved per mn invested. C4finance) % Covered



Fund	-55.0	76
Benchmark*	-61.8	81

Exposure to Fossil Fuels, Coal, Power Generation and Renewables

(S&P Trucos	st)	Fossil Fuel Companies	Coal Companies	Fossil Fuel Power Generation Companies	Renewables Companies	
0	Fund	0.0%	0.0%	0.0%	3.0%	
8	Benchmark*	4.7%	0.3%	0.9%	0.2%	

United Nations Global Compact Principal alignment

(Sustainalytics)



Please refer to the Glossary for all terminology explanations

All calculations exclude cash holdings except for the data on United Nations Global Compact Principal alignment

*Benchmark = MSCI AC World NR; ** Improved Benchmark = removal of lowest (last quintile) rated MSCI ESG holdings *** Proprietary HSBC Circular Economy Classification & Methodology

Monthly fund review

In November, the fund returned +7.86% in USD gross of fees versus +7.76% for the MSCI ACWI. The fund has accumulated a total outperformance of 2.82% since launch on 17 June.

The portfolio generally favours stocks with strong market positions and healthy balance sheets. Worsening US macro data and slowing inflation have revived hopes of a slowdown in Fed rate hikes, triggering a drop in yields which was favourable for long duration (growth) stocks.

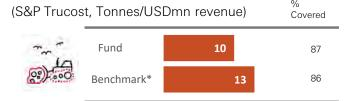
Sector allocation was favourable thanks to the underweighting in Fossil Energy stocks and Health Care and the over weighting in Industrials, and Materials. The fund is overweight consumer related stocks that favour Circular economy practices. Those companies outperformed on the prospect of an easing of China's zero-Covid policy.

The biggest positive contributors were ETSY, an e commerce platform which surged by +40%; ASML Holding (Netherlands), rose on positive news flows, including broker upgrades; and Kering, owner of the Gucci brand, on hopes of a China reopening.

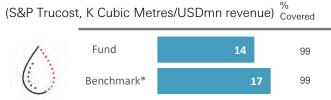
Key purchases and sales over the quarter

No transactions

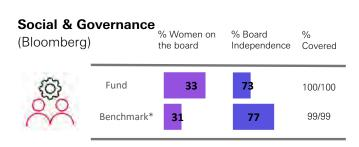
Waste intensity (landfill and incineration)



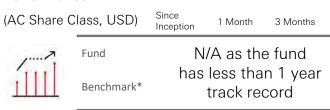
Water intensity (direct and purchased)







Performance



Fund is denominated in USD. Costs and returns may vary with fluctuations in the exchange rate. Past performance does not predict future returns.

The figures are calculated in the share class base currency, dividend reinvested, net of fees.

Please see Glossary section for an explanation of metrics and terminology

Source: HSBC Asset Management. Data as at 30 November 2022. Characteristics and weightings are for information only, are not guaranteed and are subject to change over time, and without prior notice, taking into account any changes in markets.

^{*}Benchmark = MSCI AC World

Top 10 fund holdings by weight

Holding	%	Circular Economy Category	CE Revenues Score	ESG Score	Country	Sector
HOME DEPOT INC	3.2	Trailblazer	Under 20%	8.5	United States of America	Consumer Discretionary
ENPHASE ENERGY INC	3.1	Enabler-Circular Design & Production	Above 50%	6.9	United States of America	Information Technology
AUTODESK INC	2.9	Enabler-Circular Design & Production	Above 50%	10.0	United States of America	Information Technology
ASML HOLDING NV	2.9	Enabler-Circular use	20-50%	10.0	Netherlands	Information Technology
CISCO SYSTEMS INC	2.8	Trailblazer	Under 20%	7.4	United States of America	Information Technology
ETSY INC	2.7	Enabler-Circular use	Above 50%	5.4	United States of America	Consumer Discretionary
ECOLAB INC	2.6	Enabler-Circular Design & Production	Above 50%	10.0	United States of America	Materials
L'OREAL	2.6	Trailblazer	Above 50%	9.1	France	Consumer Staples
WASTE MANAGEMENT INC	2.4	Enabler-Circular Recovery	Above 50%	6.1	United States of America	Industrials
UNITED RENTALS INC	2.4	Enabler-Circular use	Above 50%	7.9	United States of America	Industrials
Total	27.6					

^{*}The primary indicator for Trailblazers is a qualitative assessment of circular economy adoption: circular revenue plays a secondary role in our analysis

Top 10 fund holdings commentary

Companies	Circular Economy impacts
HOME DEPOT	Collaborates with suppliers to adopt circular practices
ENPHASE ENERGY INC	Wide ranging solar energy equipment
AUTODESK	Leader in 3D technology, eco design, modelling
ASML HOLDING NV	Circular Economy integration of operations: well prepared for scarcity of resources
CISCO SYSTEMS INC	Pledged 100% return of Capital Equipment, No landfill waste and 85% recycle rate
ETSY INC	Reuse model through sales of second hand items through on-line platform
ECOLAB	Diverse industrial circular solutions for water, waste and food
L'OREAL	Pressuring supply chain to tackle plastic waste
WASTE MANAGEMENT	Landfill gas capture, recycling materials, carbon sequestration, energy from food waste
UNITED RENTALS INC	Sharing model – increasing product utilization to reduce production: world's largest B to B equipment rental company

The information provided does not constitute a recommendation to buy or sell investments.

Source: HSBC Asset Management. Data as at 30 November 2022. Characteristics and weightings are for information only, are not guaranteed and are subject to change over time, and without prior notice, taking into account any changes in markets.

Glossary of metrics and terminology

Proprietary HSBC Circular Economy Classification & Methodology:

Enablers: Companies providing products and services to facilitate the transition

Circular revenue methodology: minimum 20% of revenues

Trailblazers: Large well-known companies demonstrably embracing circularity across their value chain

Quantitative scoring methodology to assess company circularity. Based on Ellen McArthur's Circulytics

questionnaire: minimum score of 30

Thematic Purity

Percentage of circular economy revenues generated by portfolio holdings (excluding cash)

Circular revenue percentage:

Percentage of circular revenues from each holding in the portfolio

CO2e:

Carbon Dioxide Equivalent. A term for describing different greenhouse gases in a common unit. For any quantity and type of greenhouse gas, CO2e signifies the amount of CO2 which would have the equivalent global warming impact CO2e is a very useful term because it allows:

- A bundle of greenhouse gases to be expressed as a single number
- Difference bundles of greenhouse gases to be easily compared

Corporate Carbon Intensity (tonnes CO2e/USD mn):

Tonnes of Scope 2 CO2e/USD mn revenue for selected company against peer companies and peer group.

$$\sum_{n}^{i} \left(\frac{current \ value \ of \ investment_{i}}{current \ portfolio \ value} \times \frac{issuer's \ Scope \ 1 \ and \ Scope \ 2 \ GHG \ emissions_{i}}{issuer's \ \$M \ revenue_{i}} \right)$$

Coverage:

This indicates the proportion of the fund/benchmark for which data can be sourced.

ESG:

Industry abbreviation for Environment, Social and Governance.

Each of the E, S and G "Pillars" are further broken down into "Themes" and "Key Issues".

Exposure to Fossil Fuels, Coal, Power Generation and Renewables:

Exposure breakdown based on S&P Trucost Sectors and aggregated as per the below table:

	Bituminous Coal and Lignite Surface Mining
	Bituminous Coal Underground Mining
	Crude Petroleum and Natural Gas Extraction
Fossil Fuel Companies	Drilling Oil and Gas Wells
	Natural Gas Liquid Extraction
	Support Activities for Oil and Gas Operations
	Tar Sands Extraction
	Bituminous Coal and Lignite Surface Mining
Coal Companies	Bituminous Coal Underground Mining
	Coal Power Generation
Fossil Fuel Power	Coal Power Generation
Generation Companies	Natural Gas Power Generation
	Petroleum Power Generation
	Geothermal Power Generation
	Hydroelectric Power Generation
Renewables Companies	Solar Power Generation
	Wave & Tidal Power Generation
	Wind Power Generation

Glossary of metrics and terminology

Carbon emissions avoided:

Emissions savings which comprise reduced emissions based on process efficiency improvement over several years, and avoided emissions resulting from the company's activities or products.

Carbon Impact Ratio:

The carbon impact ratio is the ratio of avoided emissions to induced emissions. It is an easy-to-read indicator of the carbon impact of a company, and enables comparison between the carbon impact of a company and the impacts of its sectorial peers.

Sustainalytics Corporate Risk ESG Score:

It applies the concept of risk decomposition to derive the level of unmanaged risk for a company, which is assigned to one of five risk categories. The score ranges from 0 and 100, with 0 indicating that risks have been fully managed (no unmanaged ESG risks) and 100 indicating the highest level of unmanaged risk. It is calculated as the difference between a company's overall exposure score and its overall managed risk score, or alternatively by adding the Corporate Governance unmanaged risk score to the sum of the company's issue unmanaged risk scores.

Sustainalytics Government Country Risk ESG Score:

Aggregated Country Risk is combined by a Wealth Score and ESG Risk Factor Score.

Both Scores split up into three sub-components:

- Natural and Produced Capital
- Human Capital
- Institutional Capital

Wealth Score = (Total Wealth i)/(Max Wealth of All Countries) x 100 (Normalized 0-100) ESG Risk Factor Score combines the ESG Performance Score, Trend Score and Events Score to calculate the Overall ESG Factors Score. (Normalized 0-100)

United Nations Global Compact (UNGC) Principles:

The Ten Principles of the United Nations Global Compact are derived from: the Universal Declaration of Human Rights, the International Labour Organization's Declaration on Fundamental Principles and Rights at Work, the Rio Declaration on Environment and Development, and the United Nations Convention Against Corruption.

Human Rights	Principle 1	Businesses should support and respect the protection of internationally proclaimed human rights; and	
	Principle 2	make sure that they are not complicit in human rights abuses.	
	Principle 3	Businesses should uphold the freedom of association and the effective recognition of the right to collective bargaining;	
1 -1	Principle 4	the elimination of all forms of forced and compulsory labour;	
Labour	Principle 5	the effective abolition of child labour; and	
	Principle 6	the elimination of discrimination in respect of employment and occupation.	
	Principle 7	Businesses should support a precautionary approach to environmental challenges;	
Environment	Principle 8	undertake initiatives to promote greater environmental responsibility; and	
	Principle 9	encourage the development and diffusion of envrionmentally friendly technologies.	
Anti-Corruption	Principle 10	Businesses should work against corruption in all its forms, including extortion and bribery.	

Glossary of metrics and terminology

Waste Intensity:

Combined landfill plus incineration waste intensity in tonnes/USDmn revenue

Water Intensity:

m³/USDmn revenue for selected company against peer companies and peer group

Percentage of Women on Board:

Percentage of a company's board comprised of women

Percentage of Board Independence:

Percentage of a company's board comprised of independent directors

Risk Disclosures:

- The value of investments and any income from them can go down as well as up and you may not get back the amount originally invested.
- The value of investible securities can change over time due to a wide variety of factors, including but not limited to: political and economic news, government policy, changes in demographics, cultures and populations, natural or human-caused disasters etc.
- The Fund may invest in Emerging Markets, these markets are less established, and often more volatile, than developed markets and involve higher risks, particularly market, liquidity and currency risks.
- Investment Leverage occurs when the economic exposure is greater than the amount invested, such as when derivatives are used. A Fund that employs leverage may experience greater gains and/or losses due to the amplification effect from a movement in the price of the reference source.
- Operational risks may subject the Fund to errors affecting transactions, valuation, accounting, and financial reporting, among other things.
- The possibility that the counterparty to a transaction may be unwilling or unable to meet its obligations.
- Liquidity Risk is the risk that a Fund may encounter difficulties meeting its obligations in respect of financial liabilities that are settled by delivering cash or other financial assets, thereby compromising existing or remaining investors.
- Emerging Markets Risk Emerging markets are less established, and often more volatile, than developed markets and involve higher risks, particularly market, liquidity and currency risks.
- Further information on the potential risks can be found in the Key Investor Information Document (KID) and/or the Prospectus or Offering Memorandum.

Disclaimers

S&P Trucost Limited: Reproduction of any information, data or material, including ratings ("Content") in any form is prohibited except with the prior written permission of the relevant party. Such party, its affiliates and suppliers ("Content Providers") do not guarantee the accuracy, adequacy, completeness, timeliness or availability of any Content and are not responsible for any errors or omissions (negligent or otherwise), regardless of the cause, or for the results obtained from the use of such Content. In no event shall Content Providers be liable for any damages, costs, expenses, legal fees, or losses (including lost income or lost profit and opportunity costs) in connection with any use of the Content. A reference to a particular investment or security, a rating or any observation concerning an investment that is part of the Content is not a recommendation to buy, sell or hold such investment or security, does not address the suitability of an investment or security and should not be relied on as investment advice. Credit ratings are statements of opinions and are not statements of fact.

MSCI: Neither MSCI nor any other party involved in or related to compiling, computing or creating the MSCI data makes any express or implied warranties or representations with respect to such data (or the results to be obtained by the use thereof), and all such parties hereby expressly disclaim all warranties of originality, accuracy, completeness, merchantability or fitness for a particular purpose with respect to any of such data. Without limiting any of the foregoing, in no event shall MSCI, any affiliates or any third party involved in or related to compiling, computing or creating the data have any liability for any direct, indirect, special, punitive, consequential or any other damages (including lost profits) even if notified of the possibility of such damages. No further distribution or dissemination of the MSCI data is permitted without MSCI's express written consent.

Sustainalytics: This [publication/report/ section] contains information developed by Sustainalytics. Such information and data are proprietary of Sustainalytics and/or its third parties suppliers (Third Party Data) and are provided for informational purposes only. They do not constitute an endorsement of any product or project, nor an investment advice and are not warranted to be complete, timely, accurate or suitable for a particular purpose. Their use is subject to conditions available at https://www.sustainalytics.com/legal-disclaimers.

SFDR: Detailed information for article 8 and 9 sustainable investment products, as categorised under the Sustainable Finance Disclosure Regulation (SFDR), including; description of the environmental or social characteristics or the sustainable investment objective; methodologies used to assess, measure and monitor the environmental or social characteristics and the impact of the selected sustainable investments and; objectives and benchmark information, can be found at: https://www.assetmanagement.hsbc.co.uk/en/intermediary/investment-expertise/sustainableinvestments/sustainable-investment-product-offering.

Important Information

The material contained herein is for marketing purposes and is for your information only. This document is not contractually binding nor are we required to provide this to you by any legislative provision. It does not constitute legal, tax or investment advice or a recommendation to any reader of this material to buy or sell investments. You must not. therefore, rely on the content of this document when making any investment decisions. This material is not intended for distribution to or use by any person or entity in any jurisdiction or country where such distribution or use would be contrary to law or regulation. This material is not and should not be construed as an offer to sell or the solicitation of an offer to purchase or subscribe to any investment. Any views expressed were held at the time of preparation and are subject to change without notice. While any forecast, projection or target where provided is indicative only and not guaranteed in any way. HSBC Global Asset Management (UK) Limited accepts no liability for any failure to meet such forecast, projection or target. This fund is a sub-fund of the HSBC Global Investment Funds, a Luxembourg domiciled Société d'investissement à Capital Variable (SICAV). UK based investors in HSBC Global Investment Funds are advised that they may not be afforded some of the protections conveyed by the provisions of the Financial Services and Markets Act 2000. HSBC Global Investment Funds is recognised in the United Kingdom by the Financial Conduct Authority under section 264 of the Act. The shares in HSBC Global Investment Funds have not been and will not be offered for sale or sold in the United States of America, its territories or possessions and all areas subject to its jurisdiction, or to United States Persons. All applications are made on the basis of the current HSBC Global Investment Funds Prospectus, Key Investor Information Document (KIID), Supplementary Information Document (SID) and most recent annual and semi-annual reports, which can be obtained upon request free of charge from HSBC Global Asset Management (UK) Limited, 8 Canada Square, Canary Wharf, London, E14 5HQ. UK, or the local distributors. Investors and potential investors should read and note the risk warnings in the prospectus and relevant KIID and additionally, in the case of retail clients, the information contained in the supporting SID. To help improve our service and in the interests of security we may record and/or monitor your communication with us. HSBC Global Asset Management (UK) Limited provides information to Institutions, Professional Advisers and their clients on the investment products and services of the HSBC Group. Approved for issue in the UK by HSBC Global Asset Management (UK) Limited, who are authorised and regulated by the Financial Conduct Authority. www.assetmanagement.hsbc.co.uk Copyright © HSBC Global Asset Management (UK) Limited 2022. All rights reserved. Further Information can be found in the prospectus and in our Key Investor Information Documents published in our Fund Centre at www.assetmanagement.hsbc.co.uk