

# HSBC Global Investment Funds

# GLOBAL GREEN BOND

Marketing communication | Monthly report 30 June 2025 | Share class ZQ1HEUR

# Investment objective

The Fund aims to provide long term capital growth and income by investing in a concentrated portfolio of bonds that support climate-related or environmental projects, as established by HSBC Green Impact Investment Guidelines, while promoting environmental, social and governance (ESG) Characteristics. The Fund qualifies under Article 8 of SFDR.

# Investment strategy

The Fund is actively managed. The Fund will normally invest at least 80% in investment grade bonds and non-investment grade bonds and other similar securities issued by government-related entities, supranational entities and companies meeting certain green bond principles. The Fund will invest in developed markets and emerging markets. Green Bond Principles, which are proprietary to HSBC, are used to determine the Fund's investible universe. Issuers considered for inclusion within the Fund's portfolio will be subject to excluded activities in accordance with HSBC Asset Management's Responsible Investment Policies. The Fund may invest up to 10% in onshore Chinese bonds and the Fund's exposure to non-USD currencies will be limited to 10% of its assets. The Fund may invest up to 10% in non-investment grade bonds or similar securities, up to 10% in contingent convertible securities, up to 10% in asset backed securities and mortgage-backed securities and up to 10% in other funds. See the Prospectus for a full description of the investment objectives and derivative usage.

# 🚺 Main risks

- The Fund's unit value can go up as well as down, and any capital invested in the Fund may be at risk.
- The Fund invests in bonds whose value generally falls when interest rates rise. This risk is typically greater the longer the maturity of a bond investment and the higher its credit quality. The issuers of certain bonds, could become unwilling or unable to make payments on their bonds and default. Bonds that are in default may become hard to sell or worthless.
- The Fund may invest in Emerging Markets, these markets are less established, and often more volatile, than developed markets and involve higher risks, particularly market, liquidity and currency risks.

## Share Class Details

| Key metrics                             |                     |
|---|---------------------|
| NAV per Share                           | EUR 10.07           |
| Performance 1 month                     | 0.12%               |
| Yield to maturity                       | 3.49%               |
| Fund facts                              |                     |
| UCITS V compliant                       | Yes                 |
| Dividend treatment                      | Distributing        |
| Distribution Frequency                  | Quarterly           |
| Dividend ex-date                        | 26 June 2025        |
| Dividend Yield <sup>1</sup>             | 3.35%               |
| Last Paid Dividend                      | 0.083988            |
| Dealing frequency                       | Daily               |
| Valuation Time                          | 17:00 Luxembourg    |
| Share Class Base Currency               | EUR                 |
| Domicile                                | Luxembourg          |
| Inception date                          | 5 April 2023        |
| Fund Size                               | USD 69,754,320      |
| Managers                                | Pierre-Eloi Sterlin |
| Fees and expenses                       |                     |
| Ongoing Charge Figure <sup>2</sup>      | 0.210%              |
| Codes                                   |                     |
| ISIN                                    | LU2417916967        |
| Bloomberg ticker                        | HSGGBZE LX          |
| <sup>1</sup> Dividend Vield: represente | the ratio of        |

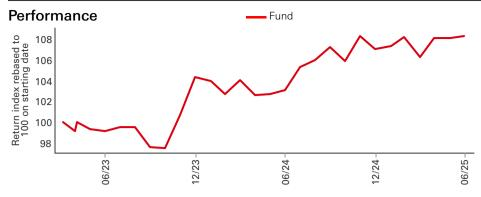
<sup>1</sup>Dividend Yield: represents the ratio of distributed income over the last 12 months to the fund's current Net Asset Value. <sup>2</sup>Ongoing Charges Figure is an estimate due to a

change of fee structure.

Past performance is not an indicator of future returns. The figures are calculated in the share class base currency, dividend reinvested, net of fees.

This is a marketing communication. Please refer to the prospectus and to the KID before making any final investment decisions. For definition of terms, please refer to the Glossary QR code and Prospectus. Source: HSBC Asset Management, data as at 30 June 2025

#### HSBC Global Investment Funds GLOBAL GREEN BOND Monthly report 30 June 2025 | Share class ZQ1HEUR



| Performance (%)         | YTD    | 1 month | 3 months | 6 months | 1 year | 3 years ann | 5 years ann | Since inception<br>ann |
|-------------------------|--------|---------|----------|----------|--------|-------------|-------------|------------------------|
| ZQ1HEUR                 | 1.18   | 0.12    | 1.88     | 1.18     | 4.96   |             |             | 3.60                   |
| Calendar year performan | ce (%) |         | 2        | 2020     | 2021   | 2022        | 2023        | 2024                   |
| ZQ1HEUR                 |        |         |          |          |        |             |             | 2.56                   |

| 3-Year Risk Measures | ZQ1HEUR | Reference<br>benchmark | 5-Year Risk Measures | ZQ1HEUR | Reference<br>benchmark |
|----------------------|---------|------------------------|----------------------|---------|------------------------|
| Volatility           |         |                        | Volatility           |         |                        |
| Sharpe ratio         |         |                        | Sharpe ratio         |         |                        |

|                                 |       | Reference |          |
|---------------------------------|-------|-----------|----------|
| Fixed Income Characteristics    | Fund  | benchmark | Relative |
| No. of holdings ex cash         | 108   | 1,588     |          |
| Average coupon rate             | 2.61  | 2.61      | 0.00     |
| Yield to worst                  | 3.42% | 3.32%     | 0.09%    |
| Option Adjusted Duration        | 7.02  | 6.68      | 0.34     |
| Modified Duration to Worst      | 6.82  | 6.51      | 0.31     |
| Option Adjusted Spread Duration | 6.77  | 6.60      | 0.17     |
| Average maturity                | 8.08  | 8.11      | -0.02    |
| Average Credit Quality          | A+/A  | AA-/A+    |          |

| Credit rating (%) | Fund  | Reference<br>benchmark | Relative | Maturity Breakdown<br>(Option Adjusted |      | Reference |          |
|-------------------|-------|------------------------|----------|--|------|-----------|----------|
| AAA               | 24.20 | 32.03                  | -7.84    | Duration)                              | Fund | benchmark | Relative |
| AA                | 7.15  | 20.17                  | -13.01   | 0-2 years                              | 0.12 | 0.16      | -0.04    |
| A                 | 34.84 | 18.12                  | 16.71    | 2-5 years                              | 0.73 | 0.89      | -0.16    |
| BBB               | 32.95 | 29.67                  | 3.28     | 5-10 years                             | 2.99 | 2.29      | 0.70     |
| BB                | 0.84  |                        | 0.84     | 10+ years                              | 3.17 | 3.33      | -0.16    |
|                   | 0.04  |                        | 0.04     | Total                                  | 7.02 | 6.68      | 0.34     |
| Cash              | 0.02  |                        | 0.02     |  |      |           |          |

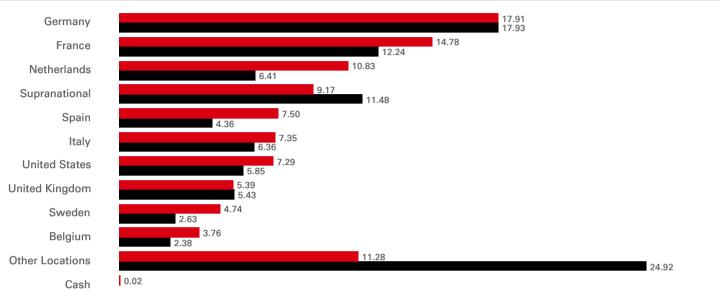
Past performance is not an indicator of future returns. The figures are calculated in the share class base currency, dividend reinvested, net of fees. The benchmark data is that of the reference benchmark of the fund, as this data is calculated at fund level rather than share class level. The reference benchmark of the fund is 100% Bloomberg MSCI Global Green Bond USD Hedged Source: HSBC Asset Management, data as at 30 June 2025

#### HSBC Global Investment Funds GLOBAL GREEN BOND

Monthly report 30 June 2025 | Share class ZQ1HEUR

| Currency Allocation (%) | Fund  | Reference<br>benchmark | Relative |
|-------------------------|-------|------------------------|----------|
| USD                     | 99.96 | 100.00                 | -0.04    |
| EUR                     | 0.30  |                        | 0.30     |
| Other Currencies        | -0.26 |                        | -0.26    |

#### **Geographical Allocation (%)**



Fund

Ind Reference benchmark

| Sector Allocation (%)  | Fund  | Reference<br>benchmark | Relative |
|------------------------|-------|------------------------|----------|
| Financial Institutions | 37.53 | 19.41                  | 18.12    |
| Treasuries             | 15.26 | 23.58                  | -8.32    |
| Agencies               | 14.58 | 16.93                  | -2.35    |
| Utility                | 11.82 | 9.29                   | 2.54     |
| Supranational          | 9.17  | 11.30                  | -2.13    |
| Communications         | 3.08  | 0.31                   | 2.77     |
| Local Authority        | 2.93  | 7.43                   | -4.50    |
| Technology             | 2.35  | 0.47                   | 1.87     |
| Consumer Cyclical      | 1.29  | 2.86                   | -1.57    |
| Basic Industry         | 1.07  | 0.18                   | 0.90     |
| Other Sectors          | 0.90  | 8.25                   | -7.35    |
| Cash                   | 0.02  |                        | 0.02     |

# HSBC Global Investment Funds GLOBAL GREEN BOND

Monthly report 30 June 2025 | Share class ZQ1HEUR

| Top 10 Holdings                 | Weight (%) |
|---------------------------------|------------|
| DEUTSCHLAND REP 2.300 15/02/33  | 3.51       |
| EUROPEAN INVT BK 3.750 14/02/33 | 2.98       |
| KFW 4.375 28/02/34              | 2.61       |
| EUROPEAN UNION 2.625 04/02/48   | 2.08       |
| DEUTSCHLAND REP 0.000 15/08/50  | 1.87       |
| NETHERLANDS GOVT 3.250 15/01/44 | 1.82       |
| APPLE INC 3.000 20/06/27        | 1.77       |
| BUNDESOBL-G 2.100 12/04/29      | 1.59       |
| BTPS 1.500 30/04/45             | 1.58       |
| SPANISH GOV'T 1.000 30/07/42    | 1.53       |

#### HSBC Global Investment Funds GLOBAL GREEN BOND

Monthly report 30 June 2025 | Share class ZQ1HEUR

| MSCI ESG Score      | ESG score | Е   | S   | G   |
|---------------------|-----------|-----|-----|-----|
| Fund                | 7.8       | 7.4 | 6.2 | 6.6 |
| Reference benchmark | 7.1       | 6.6 | 6.3 | 6.4 |

The MSCI ESG Key Issue Score is the numerical, weighted average of MSCI's E, S, and G pillar scores. A higher number indicates a more favourable ESG profile in the view of MSCI.


The weighted averages of the Key Issue Scores are aggregated and companies' scores are normalized by their industries. After any overrides are factored in, each company's Final Industry-Adjusted Score corresponds to a rating.

For more information, see MSCI ESG Ratings Methodology @ https:// www.msci.com/esg-and-climate-methodologies

## **Risk Disclosure**

- Derivatives may be used by the Fund, and these can behave unexpectedly. The pricing and volatility of many derivatives may diverge from strictly reflecting the pricing or volatility of their underlying reference(s), instrument or asset.
- Investment Leverage occurs when the economic exposure is greater than the amount invested, such as when derivatives are used. A Fund that employs leverage may experience greater gains and/or losses due to the amplification effect from a movement in the price of the reference source.
- Where overseas investments are held the rate of currency exchange may cause the value of such investments to go down as well as up.
- Further information on the potential risks can be found in the Key Information Document (KID) and/or the Prospectus or Offering Memorandum.

Follow us on:



For more information please contact us at Tel: +352404646767.

www.assetmanagement.hsbc.com/uk amgtransferagency@lu.hsbc.com To help improve our service and in the interests of security we may record and/ or monitor your communication with us.





www.assetmanagement.hsbc.lu/api/v1/ download/document/lu2004780537/lu/ en/glossary

# Index Disclaimer

Bloomberg® is a trademark and service mark of Bloomberg Finance L.P. (collectively with its affiliates, "Bloomberg"). Barclays® is a trademark and service mark of Barclays Bank Plc (collectively with its affiliates, "Barclays"), used under license. Bloomberg or Bloomberg's licensors, including Barclays, own all proprietary rights in the Bloomberg Barclays Indices. Neither Bloomberg nor Barclays approve or endorse this material, or guarantees the accuracy or completeness of any information herein, or makes any warranty, express or implied, as to the results to be obtained therefrom and, to the maximum extent allowed by law, neither shall have any liability or responsibility for injury or damages arising in connection therewith. Source: MSCI. The MSCI information may only be used for your internal use, may not be reproduced or redisseminated in any form and may not be used as a basis for or a component of any financial instruments or products or indices. None of the MSCI information is intended to constitute investment advice or a recommendation to make (or refrain from making) any kind of investment decision and may not be relied on as such. Historical data and analysis should not be taken as an indication or guarantee of any future performance analysis, forecast or prediction. The MSCI information is provided on an "as is" basis and the user of this information assumes the entire risk of any use made of this information. MSCI, each of its affiliates and each other person involved in or related to compiling, computing or creating any MSCI information (collectively, the "MSCI Parties") expressly disclaims all warranties (including, without limitation, any warranties of originality, accuracy, completeness, timeliness, noninfringement, merchantability and fitness for a particular purpose) with respect to this information. Without limiting any of the foregoing, in no event shall any MSCI Party have any liability for any direct, indirect, special, incidental, punitive, consequential (including, without limitation, lost profits) or any other damages. (www.msci.com)

## Benchmark disclosure

The Investment Advisor will use its discretion to invest in securities not included in the reference benchmark based on active investment management strategies and specific investment opportunities. It is foreseen that the reference benchmark will not be used as a universe from which to select securities.

#### Source: HSBC Asset Management, data as at 30 June 2025

Monthly report 30 June 2025 | Share class ZQ1HEUR

### Important Information

This document is produced and distributed by HSBC Asset Management and is only intended for professional investors as defined by MIFID. The information contained herein is subject to change without notice. All non-authorised reproduction or use of this commentary and analysis will be the responsibility of the user and will be likely to lead to legal proceedings.

This information has no contractual value and is not by any means intended as a solicitation, nor an investment advice for the purchase or sale of any financial instrument in any jurisdiction in which such an offer is not lawful.

The commentary and analysis presented in this document reflect the opinion of HSBC Asset Management on the markets, according to the information available to date. They do not constitute any kind of commitment from HSBC Asset Management .

Tax treatment depends on The individual circumstances of each client and may be subject to change in The future.

Capital is not guaranteed. It is important to remember that the value of investments and any income from them can go down as well as up and is not guaranteed.

Please note that the distribution of the product can stop at any time by decision of the management company.

Consequently, HSBC Asset Management will not be held responsible for any investment or disinvestment decision taken on the basis of the commentary and/or analysis in this document.

All data from HSBC Asset Management unless otherwise specified.

Any third party information has been obtained from sources we believe to be reliable, but which we have not independently verified.

Further additional and complete information (including but not limited to) investor rights, costs and charges, please refer to the prospectus. Term : The management company cannot terminate the Fund unilaterally. The Board of Directors may furthermore decide to liquidate the Fund in certain circumstances set out in the prospectus and articles of incorporation of the Fund.

If necessary, investors can refer to the complaints handling charter available in the banner of our website:

https://www.assetmanagement.hsbc.lu/-/media/files/attachments/common/countries/luxembourg/client-complaints.pdf

The fund is a sub-fund of HSBC Global Investment Funds, a Luxemburg domiciled SICAV.

Before subscription, investors should refer to Key investor document (KID) of the fund as well as its complete prospectus. For more detailed information on the risks associated with this fund, investors should refer to the complete prospectus of the fund

The shares of HSBC Global Investment Funds have not been and will not be offered for sale or sold in the United States of America, its territories or possessions and all areas subject to its jurisdiction, or to United States Persons.

Shares of the Company may not be offered or sold for sale or sold to any "U.S. Person within the meaning of the Articles of Incorporation, i.e. a citizen or resident of the United States of America (the "United States"), a partnership organised or existing under the laws of any state, territory or possession of the United States, or a corporation organised or existing under the laws of the United States or of any state, territory or possession thereof, or any estate or trust, other than an estate or trust the income of which from sources outside the United States is not includible in gross income for purposes of computing United States income tax payable by it.

Further information about the Company including the Prospectus, the most recent annual and semi-annual reports of the Company and the latest share prices, may be obtained free of charge, in English, from the Registrar and Transfer Agent by emailing amgtransferagency@lu.hsbc.com, or by visiting www.global.assetmanagement.hsbc.com.

The most recent Prospectus is available in English and German. Key Information Document (PRIIPs KID) are available in the local language where they are registered.

Detailed information for article 8 and 9 sustainable investment products, as categorised under the Sustainable Finance Disclosure Regulation (SFDR), including; description of the environmental or social characteristics or the sustainable investment objective; methodologies used to assess, measure and monitor the environmental or social characteristics and the impact of the selected sustainable investments and; objectives and benchmark information, can be found at: https://www.assetmanagement.hsbc.co.uk/en/intermediary/investment-expertise/sustainable-investments/sustainable-investments/sustainable-investments/sustainable-investments/sustainable-investments/sustainable-investments/sustainable-investments/sustainable-investment-product-offering