

# **HSBC Global Liquidity Funds Plc**

# **HSBC** Euro Liquidity Fund

Marketing communication | Monthly report 30 June 2025 | Share class H



# Investment objective

The Fund aims to provide security of capital, daily liquidity and a return that is similar to Euro money markets.



# Investment strategy

The Fund is actively managed. The Fund will invest in a diversified portfolio of short-term securities, instruments and obligations. These instruments will be short-term fixed or floating-rate securities that mature in 397 days or less. They will be issued by companies, governments and government-related entities and either listed or traded on a Recognised Market. The Fund's investments will, at the time of purchase, have a credit rating of least A-1 or P-1 (or its equivalent) from a recognised credit rating agency, such as Standard & Poor's or Moody's. The Fund can invest in a range of short-term securities, instruments and obligations such as- certificates of deposit; medium term, variable and floating rate notes; commercial paper; bankers acceptances; government bonds, corporate bonds, treasury bills and Eurobonds; asset backed securities and reverse repurchase agreements. The Fund's liquidity is daily – meaning investors can redeem their investment on any business day. The Fund is classified as a Low Volatility NAV Money Market Fund under the European Union Money Market Fund Regulations. The Fund's primary currency exposure is to Euro. See the Prospectus for a full description of the investment objectives and derivative usage.



## Main risks

- The Fund's unit value can go up as well as down, and any capital invested in the Fund may be at risk
- The Fund's objective may not be achieved in adverse market conditions. During times of very low interest rates, the interest received by the Fund could be less than the costs of operating the Fund.
- Investment Leverage occurs when the economic exposure is greater than the amount invested, such as when derivatives are used. A Fund that employs leverage may experience greater gains and/or losses due to the amplification effect from a movement in the price of the reference source.

### **Share Class Details**

Key metrics	
NAV per Share	EUR 1.07
Performance 1 month	2.09%
Fund facts	
UCITS V compliant	Yes
Dividend treatment	Accumulating
Dealing frequency	Daily
Valuation Time	13:00 Ireland
Dealing cut off time	13:00 Ireland
Share Class Base Currency	EUR
Domicile	Ireland
Inception date	28 October 2015
Fund Size <b>E</b>	UR 25,329,203,148
Reference 100% Enbenchmark	uro Short-Term Rate (€STR)
Managers	Florent Vassord
Money market fund type	Low Volatility Net Asset Value
Fees and expenses	
Annual charge	0.100%
Codes	
ISIN	IE00BYYJGH94
Bloomberg ticker	HSBGLHI ID
Rating <sup>1</sup>	
S&P rating	AAAm
Moody's rating	Aaa-mf
Characteristics	
Weighted average maturity	y <b>30</b>
Weighted average life	74
Fund manager informati	on
IMMFA member	01/07/2000

Rate (€STŘ).

Rate (€51K). Source: HSBC Asset Management, data as at 30 June 2025

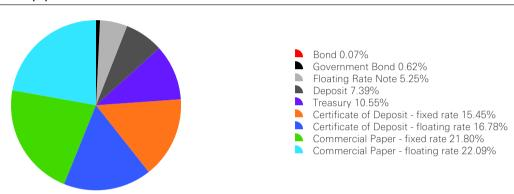
<sup>&</sup>lt;sup>1</sup>The "AAAm", "Aaa-mf" and "AAAmmf" money market fund ratings are historical and reflect the superior quality of the Fund's investments, sound liquidity management, and strong operations and trading support. Periodic reviews are conducted to ensure a secure operations environment. The ratings do not eliminate the risks associated with investing in the Fund.

Past performance does not predict future returns. The figures are calculated in the share class base currency, dividend reinvested, net of fees. Returns of 1 year or less are annualised on a simple basis and for periods greater than 1 year returns are annualised on a compound basis. All yields are annualised using 365 days in accordance with the Institutional Money Market Funds Association. This is a marketing communication. Please refer to the prospectus and to the KID before making any final investment decisions. For definition of terms, please refer to the Glossary QR code and Prospectus.

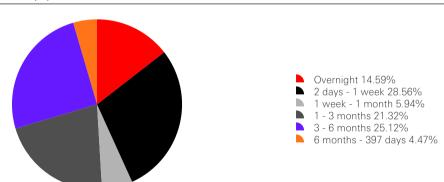
Since Inception to 16th March 2020 the Benchmark was 1 Week EUR LIBID. From 16th March 2020 the benchmark is Euro Short-Term

YTD	1 month 3	months	6 months	1 year	3 years	s ann	5 years ann	10 years		Since inception ann
2.57	2.09	2.32	2.57	3.08		2.87	1.47			0.56
2.49	2.04	2.22	2.49	3.02	2.86		1.48			1.19
(%)	2015	2016	2017	2018	2019	202	0 2021	2022	2023	2024
	-0.31	-0.44	-0.45	-0.45	-0.52	-0.6	3 -0.05	3.31	3.78	3.78
	-0.48	-0.53	-0.55	-0.60	-0.57	-0.5	7 -0.02	3.28	3.76	3.76
	<b>2.57</b> 2.49	2.57 2.09 2.49 2.04 (%) 2015 -0.31	2.57         2.09         2.32           2.49         2.04         2.22           (%)         2015         2016           -0.31         -0.44	2.57         2.09         2.32         2.57           2.49         2.04         2.22         2.49           (%)         2015         2016         2017           -0.31         -0.44         -0.45	2.57         2.09         2.32         2.57         3.08           2.49         2.04         2.22         2.49         3.02           (%)         2015         2016         2017         2018           -0.31         -0.44         -0.45         -0.45	2.57         2.09         2.32         2.57         3.08           2.49         2.04         2.22         2.49         3.02           (%)         2015         2016         2017         2018         2019           -0.31         -0.44         -0.45         -0.45         -0.52	2.57         2.09         2.32         2.57         3.08         2.87           2.49         2.04         2.22         2.49         3.02         2.86           (%)         2015         2016         2017         2018         2019         202           -0.31         -0.44         -0.45         -0.45         -0.52         -0.6	2.57         2.09         2.32         2.57         3.08         2.87         1.47           2.49         2.04         2.22         2.49         3.02         2.86         1.48           (%)         2015         2016         2017         2018         2019         2020         2021           -0.31         -0.44         -0.45         -0.45         -0.52         -0.63         -0.05	2.57         2.09         2.32         2.57         3.08         2.87         1.47           2.49         2.04         2.22         2.49         3.02         2.86         1.48           (%)         2015         2016         2017         2018         2019         2020         2021         2022           -0.31         -0.44         -0.45         -0.45         -0.52         -0.63         -0.05         3.31	YTD         1 month         3 months         6 months         1 year         3 years ann         5 years ann         10 years ann           2.57         2.09         2.32         2.57         3.08         2.87         1.47            2.49         2.04         2.22         2.49         3.02         2.86         1.48            (%)         2015         2016         2017         2018         2019         2020         2021         2022         2023           -0.31         -0.44         -0.45         -0.45         -0.52         -0.63         -0.05         3.31         3.78

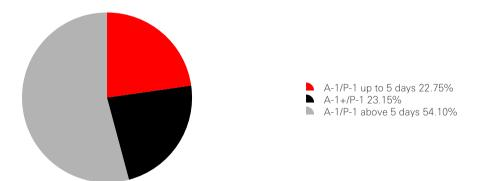
#### Instrument mix (%)



#### Maturity ladder (%)



## Credit quality (%)



Top 10 issuers	Weight (%)
FRANCE TREASURY BILL BTF	8.26
SOCIETE GENERALE SA	6.53
KBC BANK N.V	4.65
SUMITOMO MITSUI BANKING CORPORATION	4.38
UNEDIC	4.36
BARCLAYS PLC	4.28
BANQUE FEDERATIVE DU CREDIT MU	3.94
BRED BANQUE POPULAIRE	3.92
BNP PARIBAS SECURITIES SERVICE	3.60
NATIXIS SA	3.12

Monthly report 30 June 2025 | Share class H

## **Risk Disclosure**

• Further information on the potential risks can be found in the Key Information Document (KID) and/or the Prospectus or Offering Memorandum.

Follow us on:



# HSBC Asset Management

For a copy of the prospectus, key investor information document, supplementary information document, annual and semi-annual reports, information on portfolio holdings or other matters, please contact your local HSBC Group office, or contact our team of liquidity specialists in London by phone: +44 (0) 20 7991 7577 or by email: liquidity.services@hsbc.com To help improve our service and in the interests of security we may record and/ or monitor your communication with us.



www.assetmanagement.hsbc.lu/api/v1/ download/document/lu2004780537/lu/ en/glossary

## Important Information

This document is produced and distributed by HSBC Asset Management and is only intended for professional investors as defined by MIFID. The information contained herein is subject to change without notice. All non-authorised reproduction or use of this commentary and analysis will be the responsibility of the user and will be likely to lead to legal proceedings.

This information has no contractual value and is not by any means intended as a solicitation, nor an investment advice for the purchase or sale of any financial instrument in any jurisdiction in which such an offer is not lawful.

The commentary and analysis presented in this document reflect the opinion of HSBC Asset Management on the markets, according to the information available to date. They do not constitute any kind of commitment from HSBC Asset Management .

Tax treatment depends on The individual circumstances of each client and may be subject to change in The future.

Capital is not guaranteed. It is important to remember that the value of investments and any income from them can go down as well as up and is not guaranteed.

Please note that the distribution of the product can stop at any time by decision of the management company.

Consequently, HSBC Asset Management will not be held responsible for any investment or disinvestment decision taken on the basis of the commentary and/or analysis in this document.

All data from HSBC Asset Management unless otherwise specified.

Any third party information has been obtained from sources we believe to be reliable, but which we have not independently verified.

Further additional and complete information (including but not limited to) investor rights, costs and charges, please refer to the prospectus.

Term: The management company cannot terminate the Fund unilaterally. The Board of Directors may furthermore decide to liquidate the Fund in certain circumstances set out in the prospectus and articles of incorporation of the Fund.

If necessary, investors can refer to the complaints handling charter available in the banner of our website:

https://www.assetmanagement.hsbc.lu/-/media/files/attachments/common/countries/luxembourg/client-complaints.pdf

The fund is a sub-fund of HSBC Global Liquidity Funds plc, an open-ended Investment company with variable capital and segregated liability between sub-funds, which is incorporated under the laws of Ireland and authorised by the Central Bank of Ireland. The company is constituted as an umbrella fund, with segregated liability between sub-funds. UK based investors are advised they may not be afforded some of the protections conveyed by the provisions of the Financial Services and Markets Act (2000), (the Act). The company is recognised in the UK by the Financial Conduct Authority under section 264 of the Act. The shares in the company have not been and will not be offered for sale or sold in the United States of America, its territories or possessions and all areas subject to its jurisdiction, or to United States Persons. Investors and potential investors should read and note the risk warnings in the Prospectus, KID and additionally, in the case of retail clients, the information contained in the supporting SID. It is important to remember that there is no guarantee that a stable net asset value will be maintained.

Further information about the Company including the Prospectus, the most recent annual and semi-annual reports of the Company and the latest share prices, may be obtained free of charge, in English, from the Administrator by emailing hsbc.dealingteam@bnymellon.com, or by visiting www.globalliquidity.hsbc.com.

The most recent Prospectus is available in English. Key Information Document (PRIIPs KID) are available in the local language where they are registered.

Detailed information for article 8 and 9 sustainable investment products, as categorised under the Sustainable Finance Disclosure Regulation (SFDR), including; description of the environmental or social characteristics or the sustainable investment objective; methodologies used to assess, measure and monitor the environmental or social characteristics and the impact of the selected sustainable investments and; objectives and benchmark information, can be found at: https://www.assetmanagement.hsbc.co.uk/en/intermediary/investment-expertise/sustainable-investments/sustainable-investment-product-offering